

2023 Impact Report

Help@Hand, Riverside University Health System Riverside County, California







Help@Hand California **Riverside University Health System California Mental Health Services Authority**





Man Therapy Goals

Shrink Stigma

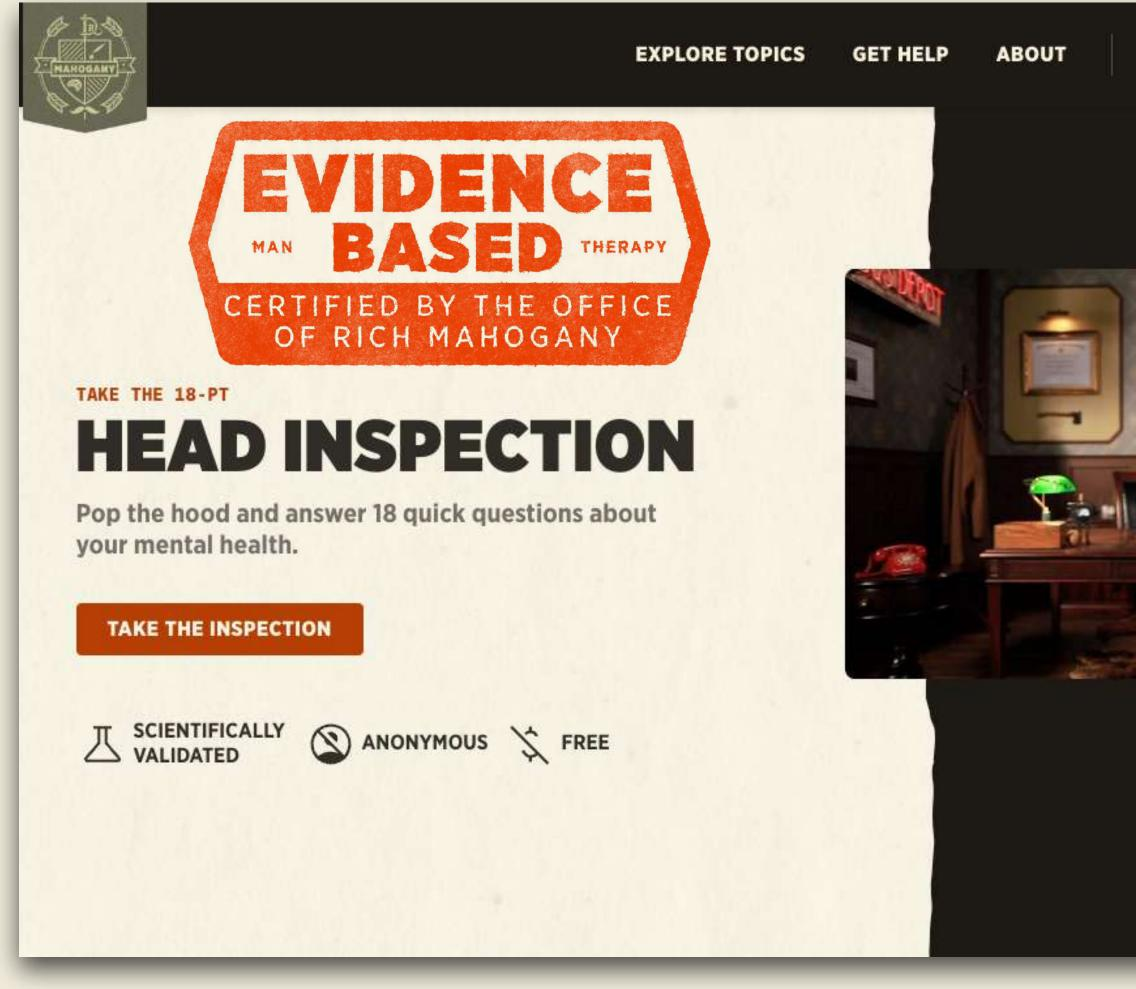
<section-header><section-header><section-header>

Reduce depression and suicidal ideation



Man Therapy is an evidence-based tool

Published results from a **4 year CDC-funded research study in the state of Michigan** by the University of Maryland-Baltimore found that after completing Man Therapy's mental health screening and experience:



Links to published research studies are available here: <u>https://mantherapy.org/about</u>

<text>

Let Dr. Rich Mahogany take a look between your ears and offer some insight into how depression, anger, substance abuse, and anxiety are impacting your life. In less than 5 minutes, you can delve into your own mind like never before and learn how to adapt to your unique strengths and challenges. Men improved on measures of **depression** and **suicidal ideation**

Man Therapy improves rates of engaging in **formal help seeking**

Reduced overall days of poor mental health. Improved perceived problem solving and treatment motivation.



Man Therapy Impact Model

Man Therapy Campaign

Drive community awareness, action and outreach with branded marketing assets

Man Therapy Website **Experience + Head Inspection**

Users take a mental health screening, access psychoeducational tools, connect with national and local resources, and navigate to care



Website Impact Data Measurement

Confidential, aggregate user engagement data at the state and community level



2023 Riverside County, CA **Communications & Impact Plan**





Riverside County Media Strategy, Tactics, and Timing

All tactics targeted to Riverside County ONLY focusing primarily on working age men.

Awareness

Stigma busting impressions, priming action

Radio: Launched: February 20

<u>Signage & Billboards:</u> Installed: March 9 Upgraded: October 1

Sunline Bus Ads: Installed: April 10

Partner Network: Printed Collateral + Swag

Consideration

Priming action, generate an action response

Paid Social

Launched: March 3

Key metrics: targeted impression

Conversion

Get men to complete mental health assessments

Google Adwords

Launched: January 9th Upgraded: October 1

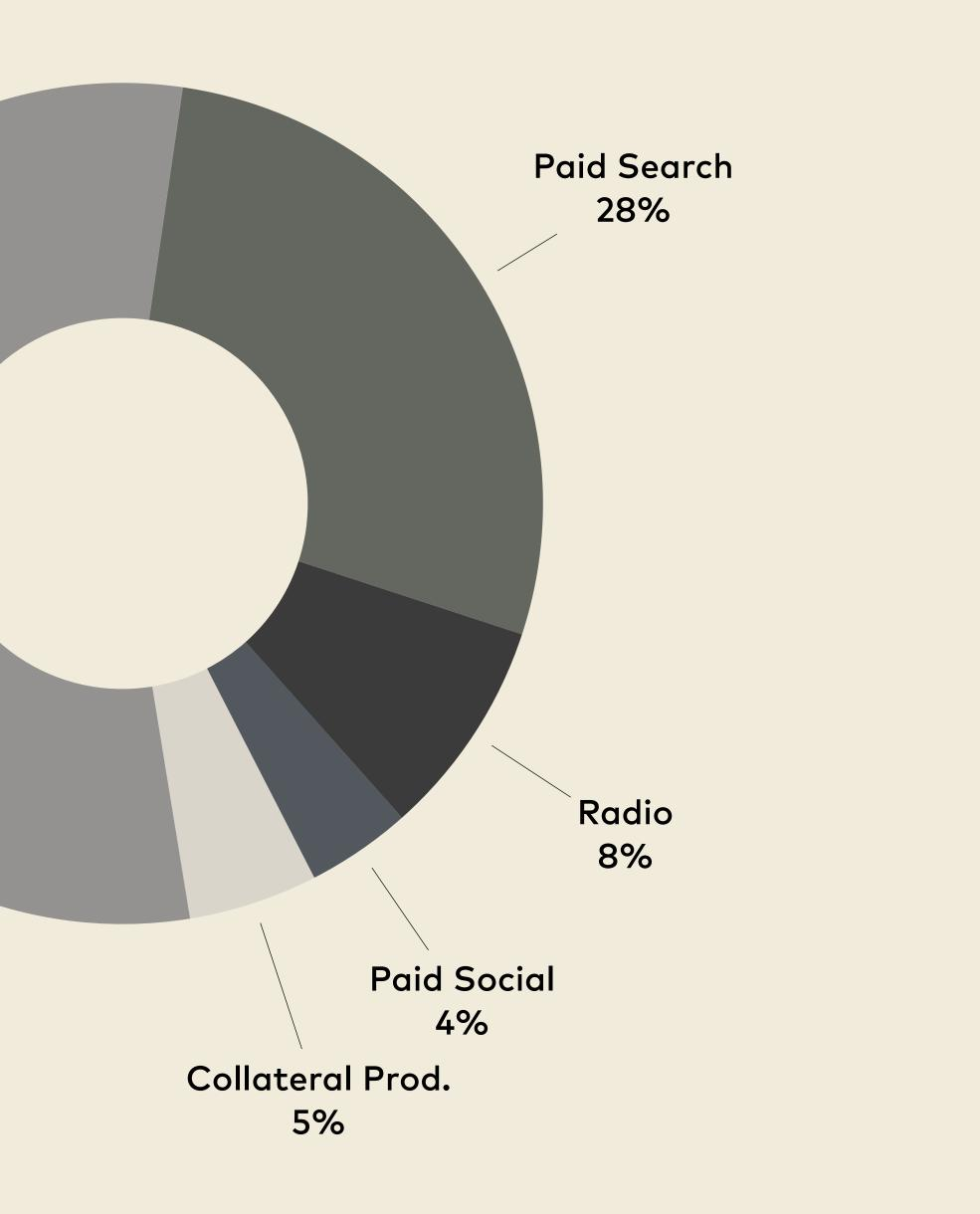
Key metrics: clicks, website engagement, Head Inspection Completion





Media Allocation

Billboards & Signage 55%



Messaging & Creative Highlights





GET SOME WORK GLOVES FOR YOUR FEELINGS.

8





mantherapy.org

Therapy. The way a man does it.

















POP THE HOOD on your mental engine.

mantherapy.org Therapy. The way a man does it.





Radio Spots + Digital Display

Relaxation Tapes:

Sadness, depression...believe it or not, men feel these things, too. That's why there's mantherapy.org—a place where men can deal with life's issues using tools like manly relaxation tapes. I recommend Great American Football Tackles. [SFX of hard– hitting tackles.] V8 Engines. [SFX of muscle car engines revving.] And my personal favorite, Bowling Strikes. [SFX of a bowling strike.]

Mantherapy.org. Therapy, the way a man does it.

Brought to you by our friends at Riverside University Health System Behavioral Health, Help@Hand Program

Aro-MAN-therapy

Sometimes men feel angry, or overwhelmed. So at mantherapy.org, men can deal with life's issues using tools like AroMANtherapy. Dim the lights, make yourself comfortable, and heat up some essential oils—like the ones that emanate from a skillet of sizzling bacon. [SFX of sizzling bacon.] Now, take a deep breath.

[Dr. Mahogany audibly inhales, then let's out a long, relaxing breath.]

Mantherapy it.

Brought to you by our friends at Riverside University Health System Behavioral Health, Help@Hand Program

Mantherapy.org. Therapy, the way a man does





Collateral + Swag



Business Cards

Posters

No puedes arreglar tu salud mental con cinta adhesiva.



A VECES TIENES OUE LIMIPAR TUS

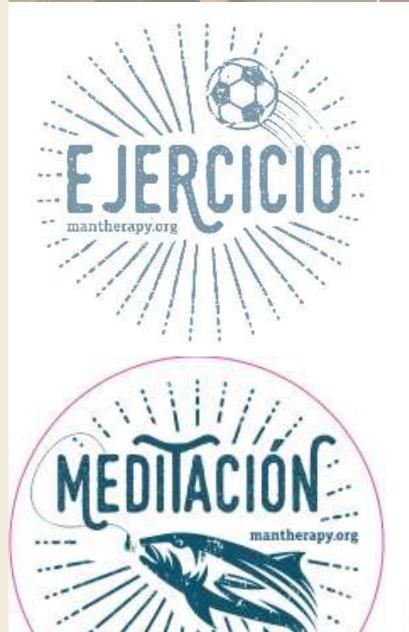
> mantherapy.org Terapia, como lo hace un l

mantherapy.org

E

NO SE PUEDEN ARREGLAR CON

UN MARTILLO MÁS GRANDE.



*

Esto es para mantener tu bebida fría y tu mente fija.



Terapia, como lo hace un hombre

T-shirts + Stickers





Paid Social

...



Man Therapy Sponsored + #

Even the manliest men struggle with life's issues. Take the 20-point head inspection to get your brain box running tip-top. Brought to you by our friends at RUHS-BH Help@Hand.

OND ON HONE / THERAPY

MEDITATION

Whether pausing to listen as your bacon sizzles before breakfast, or studying the holes in your skivvies while on the john, taking a minute to meditate can help you reduce stress, control your thoughts, and bring peace. to your mind.

Worst case, it's an excuse for a quick power nap-





B Like

Man Therapy Sponsored *

...

Even the manliest men struggle with life's issues. Take the 20-point head inspection to get your brain box running tip-top. Brought to you by our friends at RUHS-BH Help@Hand.



[] Comment

A Share

Even the manliest men struggle with life's issues. Take the 20-point head inspection to get your brain box running tip-top.See more







...

Man Therapy Sponsored #

Keep your mind top of mind. Take the 20-point head inspection and make sure you're not about to drop the ball. Brought to you by our friends at RUHS-BH Help@Hand.



Comment

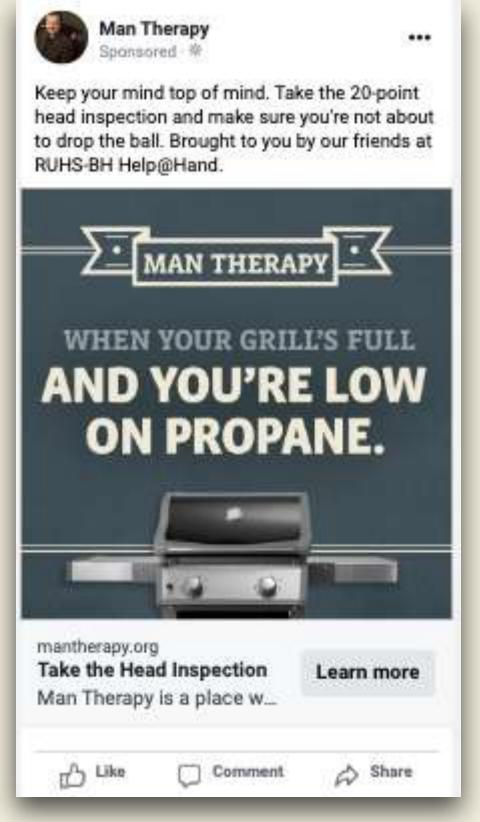
D Like

A Share



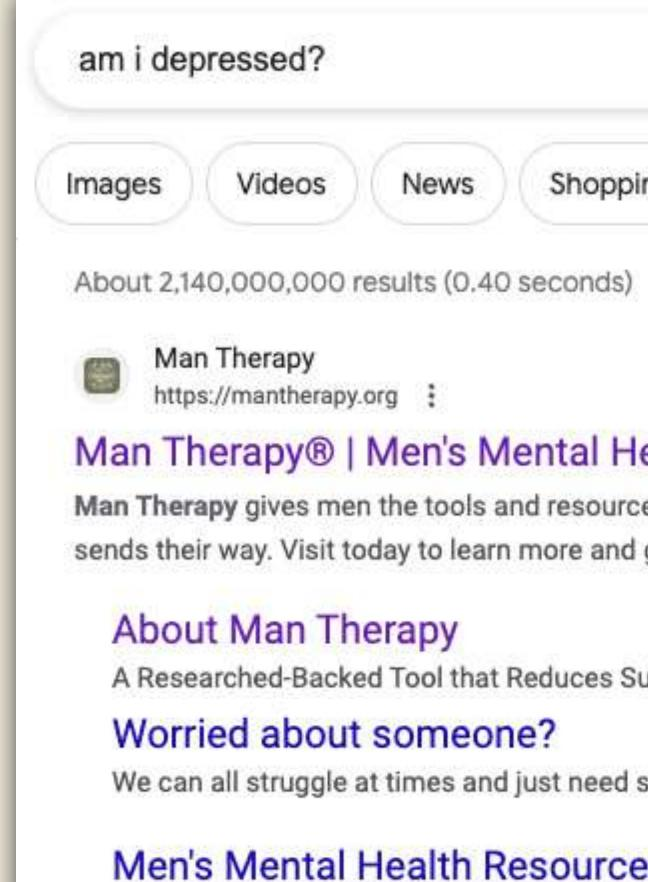
...

Sponsored - #





Paid Search



Man Therapy is a place where men can co

More results from mantherapy.org »

X I I I I
oing Books Maps Flights Finance
Health Resources
ces they need to deal with the tough situations life
d get started.
Suicide Risk. Man
some help to work
es
ome to be men. So

2023 Impact Performance

January 2023 - February 2024





2023 Riverside County Key Highlights







Help@Hand California / Riverside University

6X'ed

State Head Inspections in Riverside County alone

Event + Swag + QR code

21/22 California HI	1,719
23/24 Riverside HI	12,753
23/24 California HI	26,691

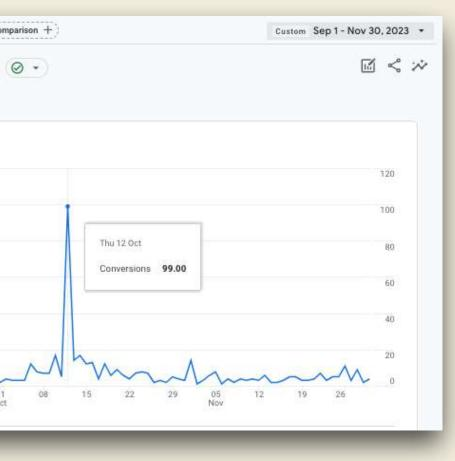
Nov 21 - Dec 22 vs. Jan 23 - Feb 24

event.


I Cacasan	on sour	ce exac	tly mat	X)	
Conv	ersion	stove	r time+		
	~		1-	_	Λ

Powerful Testimony

99 Head Inspections Completed at one in-person



First-hand, life altering Man Therapy experience was shared directly with an in-person team.



RIVERSIDE COUNTY, CALIFORNIA

Key Performance metrics: 2021/2022 v. 2023/2024

Nov 2021 - Dec 2022 versus. Jan 2023 - Feb 2024







Riverside County / Paid Social Campaign Results

Working age men within Riverside County who saw or engaged with Man Therapy on Facebook or Instagram January 2023 - February 2024



Impressions

Impressions are the key performance metric for this tactic to drive awareness among working aged men in Riverside County



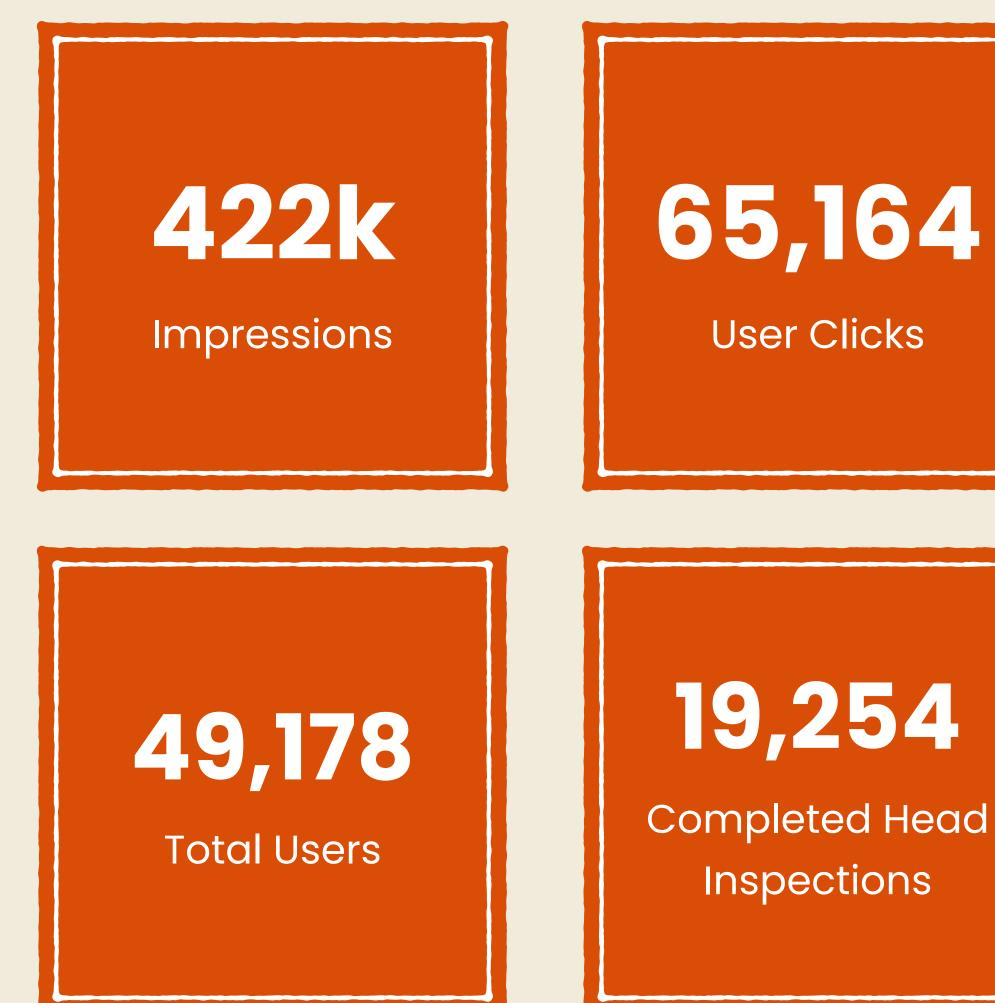






Riverside County / Paid Search Keyword Campaign Results

Users within Riverside County who searched on Google for mental health keywords and clicked on Man Therapy January - February 2024



Monthly Breakout in Appendix: Page 39

15.43%

Click Thru Rate

Almost 5x

the national healthcare benchmark

National Average Click Thru Rate Benchmark: 3.17%

National Healthcare Average Click Thru Rate Benchmark: 3.27%



Cost per Click

42%

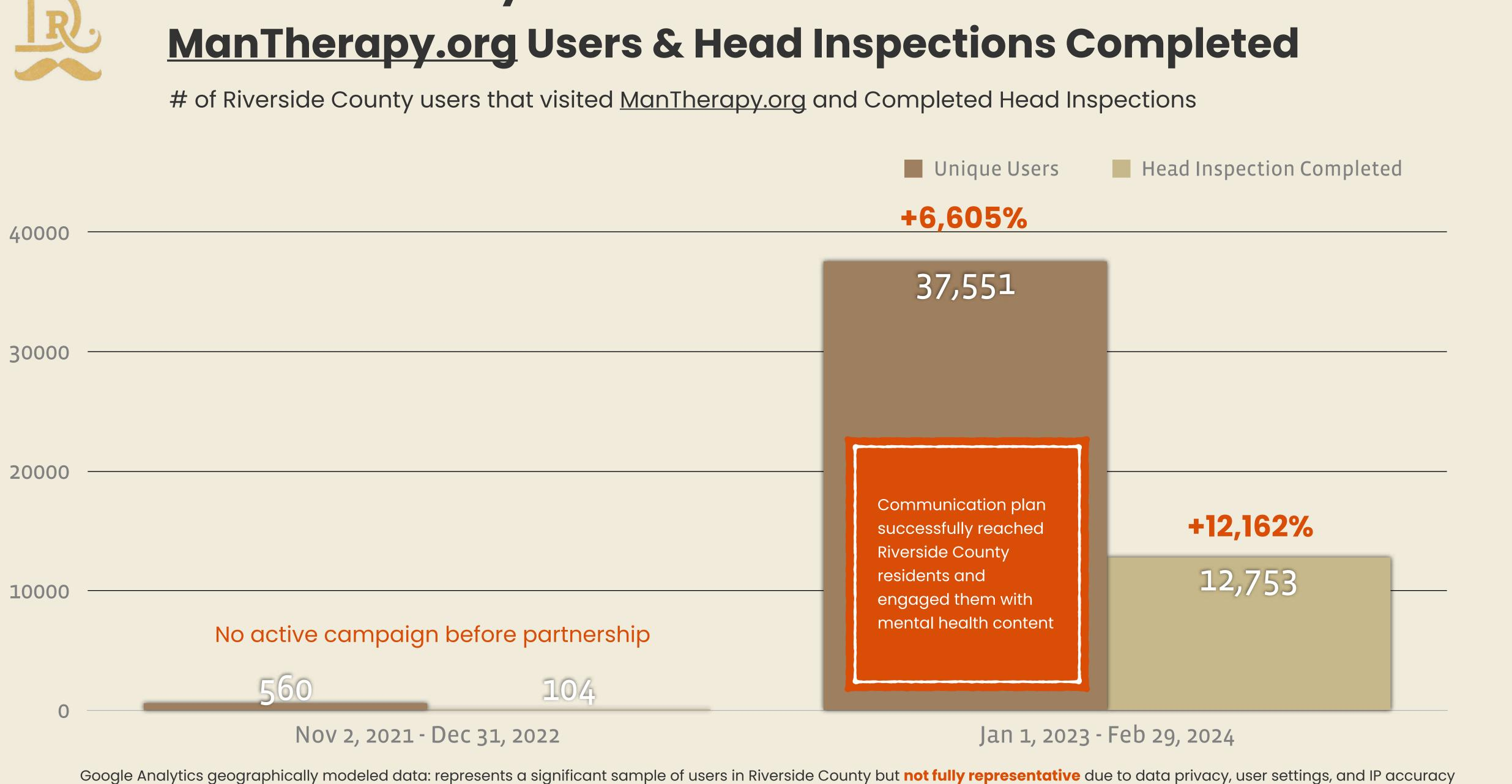
Lower than the national benchmark

The average cost-per-click for the health and medical industry is in the mid-range at **\$2.62** per click





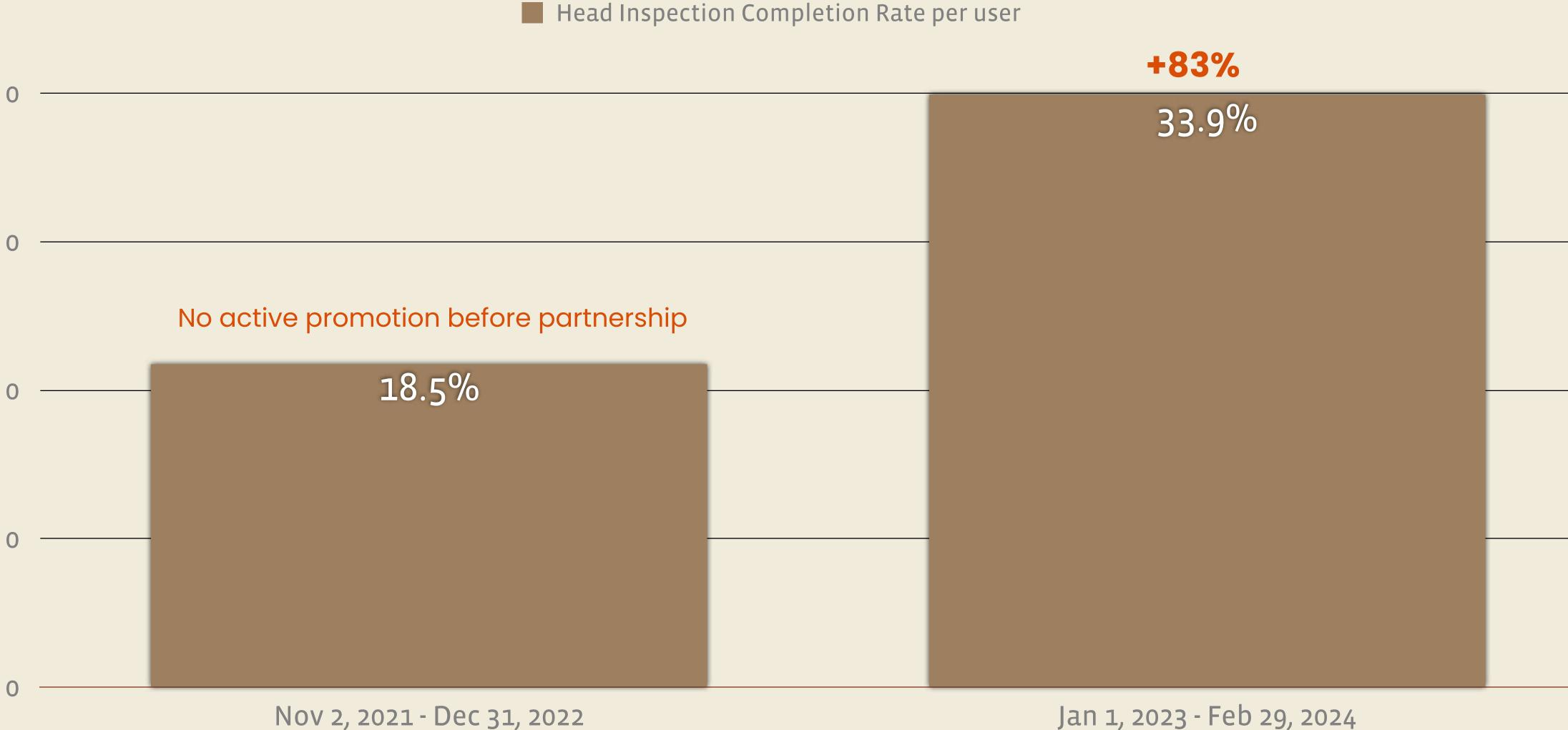
Riverside County





Riverside County Head Inspections Conversion Rate

Percentage of users visiting ManTherapy.org that complete the mental health assessment



Google Analytics geographically modeled data: represents a significant sample of users in Riverside County but not fully representative due to data privacy, user settings, and IP accuracy

Jan 1, 2023 - Feb 29, 2024



STATE OF CALIFORNIA


Impact beyond Riverside County

Communications plan and media delivered in Riverside County ONLY

Key Performance metrics: 2021/2022 v. 2023/2024

Nov 2021 - Dec 2022 versus. Jan 2023 - Feb 2024



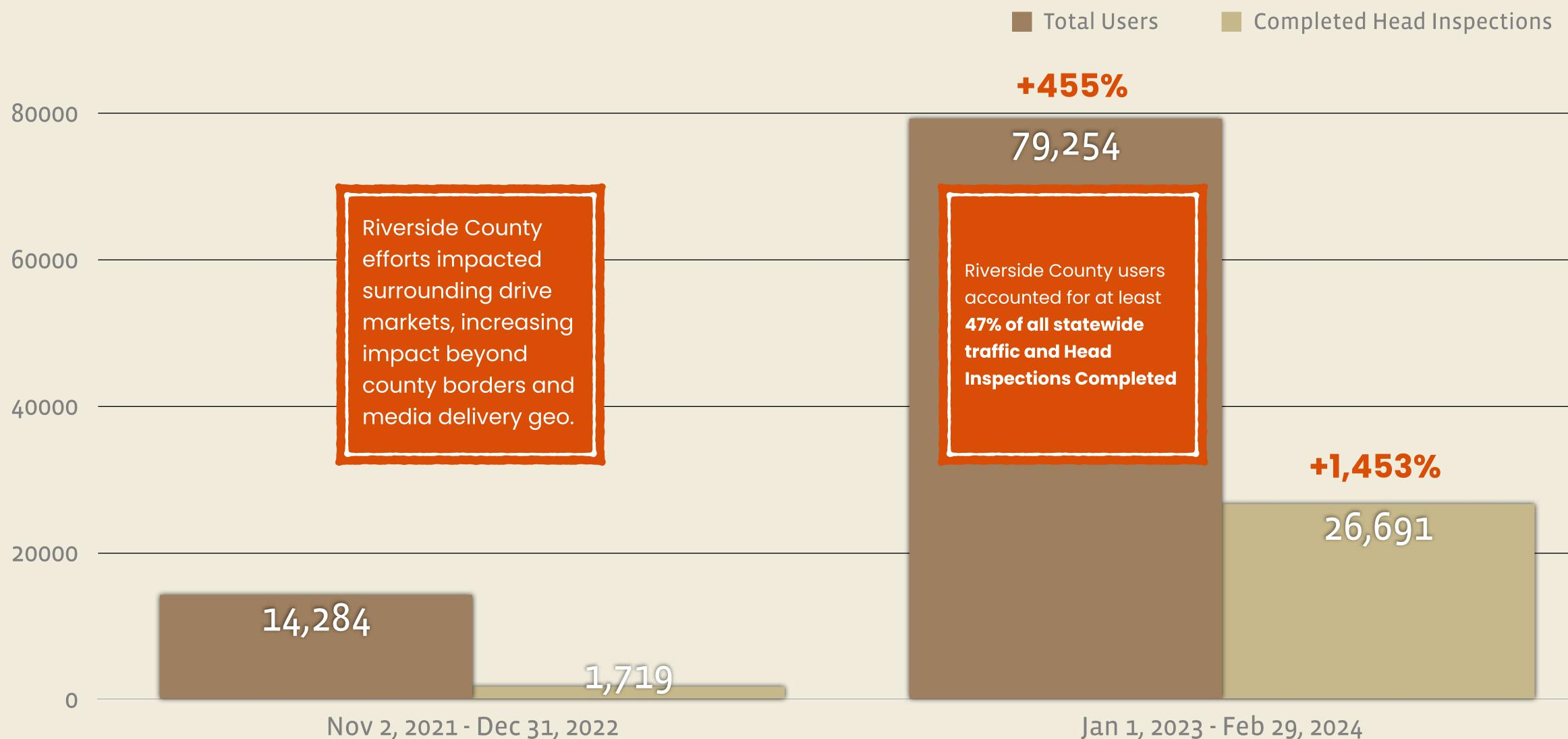






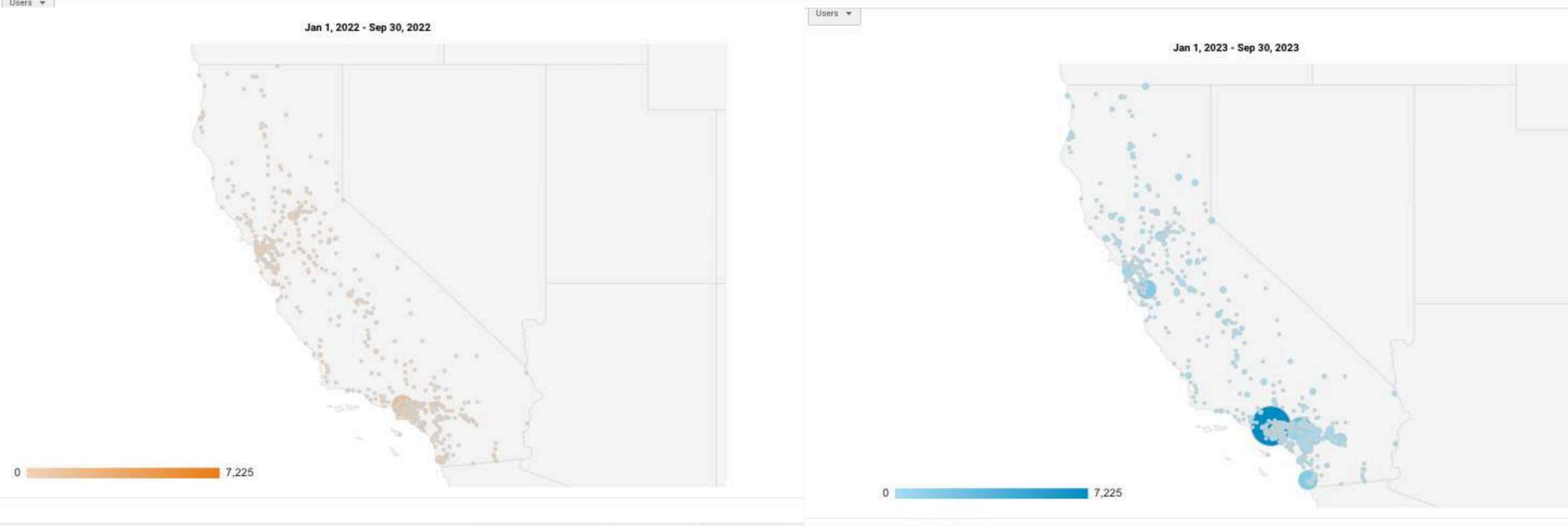
Total California <u>ManTherapy.org</u> Users & Sessions

of California users that visited <u>ManTherapy.org</u> and their number of sessions



Jan 1, 2023 - Feb 29, 2024





Secondary dimension: Source / Medium 🗢

City

California

1. Los Angeles

Jan 1, 2023 - Sep 30, 2023

Jan 1, 2022 - Sep 30, 2022

% Change

2 Riverside

Jan 1, 2023 - Sep 30, 2023

Jan 1, 2022 - Sep 30, 2022

9 months after launch, Riverside's campaign made an impact far beyond its borders, despite all efforts occurring in-county.

Acquisition			Behavior			Conversions Goal 2: Complete	Head Inspection 🔻	
Users 🔿 🤟	New Users 👘	Sessions 7	Bounce Rate	Pages / Session	Avg. Session Duration	Complete Head Inspection (Goal 2 Conversion Rate)	Complete Head Inspection (Goal 2 Completions)	Complete Head Inspection (Goal Value)
421.94% • 33,143 vs 6,350	442.58% • 32,414 vs 5,974	380.46% 38,230 vs 7,957	178.61% • 58.58% vs 21.03%	46.27% • 1.76 vs 3.28	16.03% • 00:01:37 vs 00:01:55	94.18% .	880.67% • 7,561 vs 771	0.0 \$0.00 vs \$
3,324 (9.66%)	3,209 (9.90%)	3,570 (9.34%)	44.37%	1.92	00:01:57	36.78%	1,313 (17.37%)	\$0.00 (d
273 (4.22%)	263 (4.40%)	296 (3.72%)	14.53%	3.74	00:02:05	33.11%	98 (12.71%)	\$0.00 (0
1,117.58%	1,120.15%	1,106.08%	205.43%	-48.56%	-6.25%	11.09%	1,239.80%	0.
1,619 (4.70%)	1,597 (4.93%)	1,811 (4.74%)	39.15%	1.88	00:01:54	34.24%	620 (8 20%)	\$0.00 (0
1 (0.02%)	1 (0.02%)	1 (0.01%)	0.00%	3.00	00:00:01	0.00%	0(0.00%)	\$0.00 (0
161,800.00%	159,600.00%	181,000.00%	ao%;	-37.20%	11,305.30%	co%	æ%	0.





Mental Health Resource Views & Crisis Actions

California analytics data: January 1, 2023 - September 30, 2023



31% of statewide Crisis clicks were Riverside County Users 2,249

Unique Gentlemental Health Resources Viewed

21% year-over-year increase



1,672

Unique Testimonial Videos Viewed

-24% year-over-year decrease







Thank you!

Thomas@gritdigitalhealth.com



Paid Media Performance Website Metrics



OFFICIAL RESULTS





California analytics data: *January 1, 2023 - September 30, 2023*

Riverside County



**County level dashboard metrics only available through September 30th: Google sunsetted Universal Analytics requiring a shift to their replacement platform, Google Analytics 4 which our geographic segmentation is currently incompatible with. The above represents a core sample of county-level data as available from Google through September 30th, 2023.





California analytics data: *January 1, 2023 - September 30, 2023*

Western Region



**County level dashboard metrics only available through September 30th: Google sunsetted Universal Analytics requiring a shift to their replacement platform, Google Analytics 4 which our geographic segmentation is currently incompatible with. The above represents a core sample of county-level data as available from Google through September 30th, 2023.



California analytics data: *January 1, 2023 - September 30, 2023*

Mid-County Region



**County level dashboard metrics only available through September 30th: Google sunsetted Universal Analytics requiring a shift to their replacement platform, Google Analytics 4 which our geographic segmentation is currently incompatible with. The above represents a core sample of county-level data as available from Google through September 30th, 2023.





Riverside County analytics data: *January 1, 2023 - September 30, 2023*

Desert Region



**County level dashboard metrics only available through September 30th: Google sunsetted Universal Analytics requiring a shift to their replacement platform, Google Analytics 4 which our geographic segmentation is currently incompatible with. The above represents a core sample of county-level data as available from Google through September 30th, 2023.



ManTherapy.org California Website Metrics

California analytics data: January 1, 2023 - September 30, 2023

py.org - Q Try	searching for "site conte	nt"							🥂 :: 🧉
udience Overview 🥏									🗟 save 🛃 export < share
California 8.99% Users	~ (+ Add Segment							Jan 1, 2023 - Sep
Overview	- 1 Vee								
Users * VS. Select a metric									Hourly Day
• Users									
300 200 100	Ann	hum	m	M	m	h	m		Mhn
9 1	February 2023	March 2023	April 2023	May 2023	June 2023	July 202	3	August 2023	September 2023
Users California 33,284	New Users California 32,792	Sessions California 38,950	Number of Sessions per User California 1.17	Pageviews California 69,010	Pages / Session California 1.77	Avg. Session Duration California 00:01:38	Bounce Rate California 58.57%	N	New Visitor Returning Visitor

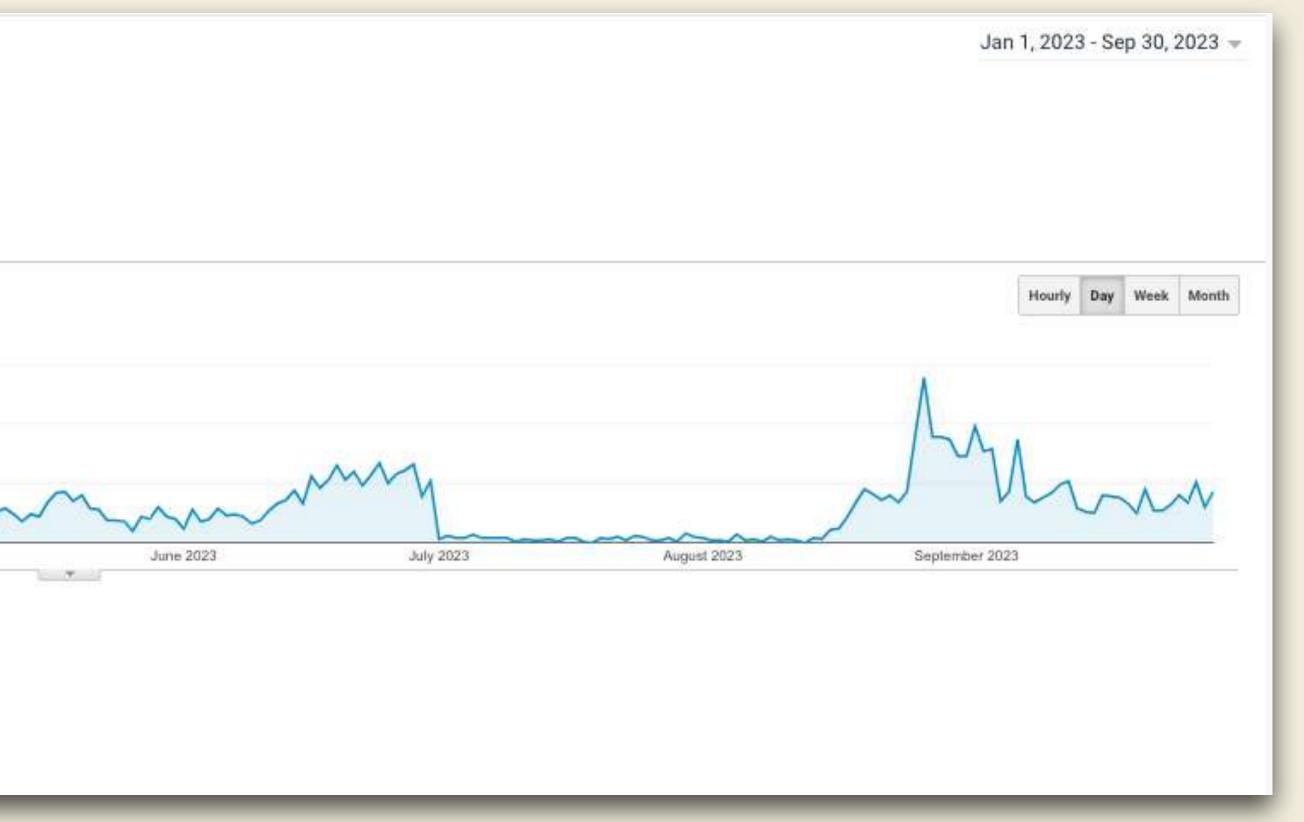




<u>ManTherapy.org</u> California Website Metrics Head Inspections Completed

California analytics data: January 1, 2023 - September 30, 2023

14.00% Goal Complete	ons	+ Add Segment		
al Option:				
ioal 2: Complete Head Inspection				
Verview				
Complete Head Inspection (Goal	2 Completions) + VS. Select a m	ietric		
Complete Head Inspection	(Goal 2 Completions)			
50				
00				
00	Δ			
00	hom	h		m
150 100 50	February 2023	March 2023	April 2023	May 20
100 50	February 2023 Complete Head Inspection (Goal 2 Value) California \$0.00	March 2023 Complete Head Inspection (Goal 2 Conversion Rate) California 20.13%	April 2023 Complete Head Inspection (Goal 2 Abandonment Rate) California 0.00%	May 2023

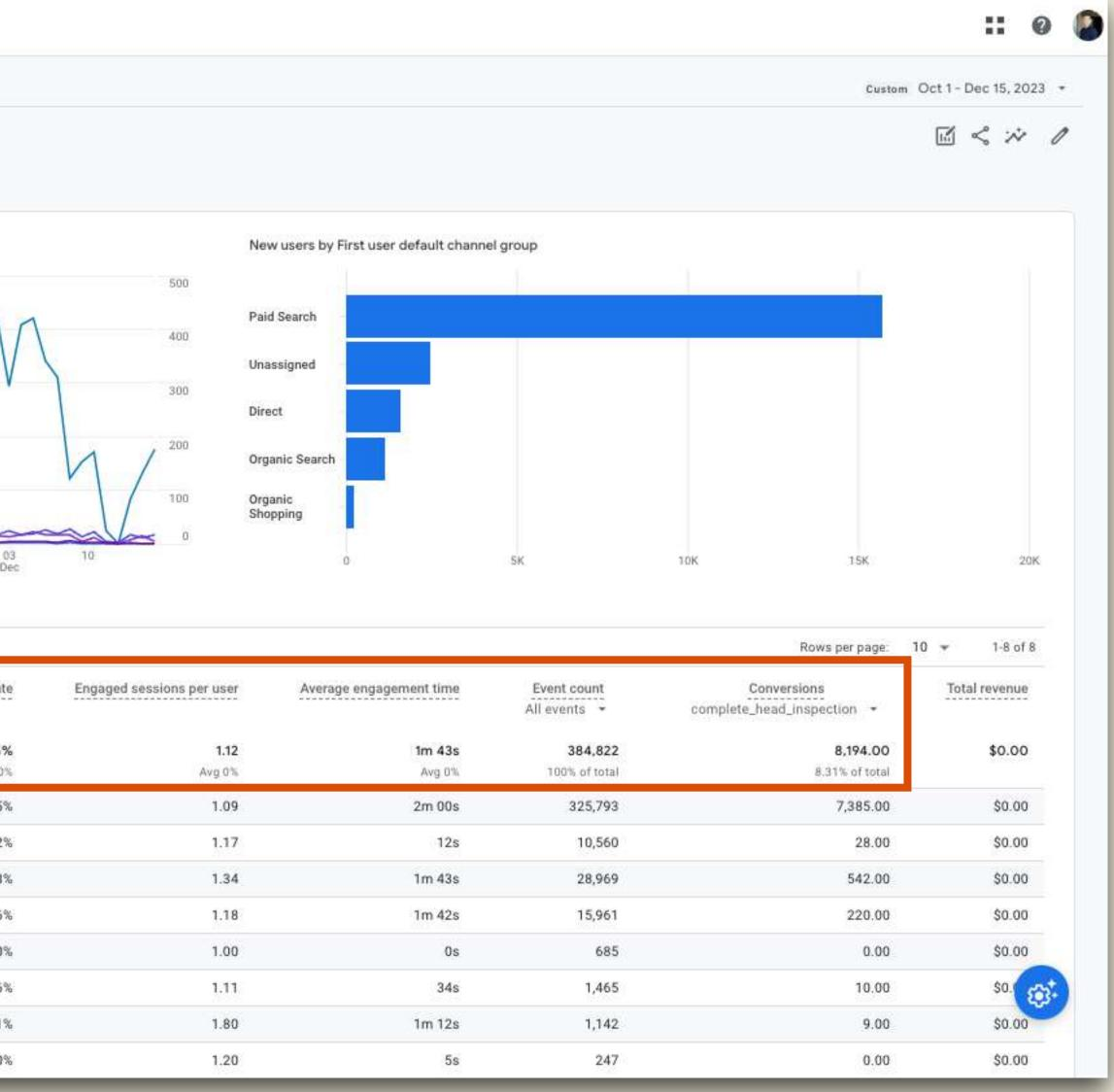




ManTherapy.org California Website Metrics

California Google Analytics 4 data: October 1, 2023 - December 15, 2023

mannerapy	org - GA4 - Q Try searching "trend of conve	ersions from organ	nic last month"	
ot	All Users (Add comparison +)			
	User acquisition: First user default char	nnel group 🛕	•)	
<u>^</u>	Region exactly matches 'C			
sition	New users by First user default channel group over tin	ne		
Jisition				
le ^	Jan Maria	A		V
15	Ot 08 15 22 Oct • Paid Search • Unassigned • Direct • Organic Search • Q Search	29 05 Nov Organic Shopping	12 19	26 0 De
15	Oct Paid Search Unassigned Direct Organic Search	Nov	12 19 Engaged sessions	De
15	Oct Paid Search Ounassigned Direct Organic Search Organic Search	Nov Organic Shopping		26 0 De Engagement rate 98.24% Avg 0%
15	Oct Paid Search Ounassigned Direct Organic Search Organic Search	Nov Organic Shopping	Engaged sessions 24,659	De Engagement rate 98.24%
15	Oct Paid Search • Unassigned • Direct • Organic Search • Q Search First user defa channel group • +	Nov Organic Shopping <u>Nov</u> <u>Nov</u> <u>Nov</u> <u>100% of total</u>	Engaged sessions 24,659 100% of total	De Engagement rate 98.24% Avg 0%
15	Oct Paid Search • Unassigned • Direct • Organic Search Q Search First user defa channel group • + 1 Paid Search	Nov Organic Shopping <u>Nov</u> <u>Nov</u> <u>Nov</u> <u>100% of total</u> 15,720	Engaged sessions 24,659 100% of total 17,481	Engagement rate 98.24% Avg 0% 99.15%
15	Oct Paid Search Unassigned Direct Organic Search Search First user defa channel group + Paid Search Unassigned	Nov Organic Shopping Vew users 21,482 100% of total 15,720 2,458	Engaged sessions 24,659 100% of total 17,481 2,916	De Engagement rate 98.24% Avg 0% 99.15% 99.32%
15	Oct Paid Search • Unassigned • Direct • Organic Search • Q Search First user defa channel group • + 1 Paid Search 2 Unassigned 3 Direct	Nov Organic Shopping Vew users 21,482 100% of total 15,720 2,458 1,600	Engaged sessions 24,659 100% of total 17,481 2,916 2,338	De Engagement rate 98.24% Avg 0% 99.15% 99.32% 94.43%
15	Oct ● Paid Search ● Direct ● Organic Search Q Search First user defa channel group + 1 Paid Search 2 Unassigned 3 Direct 4 Organic Search	Nov Organic Shopping 1 New users 21,482 100% of total 15,720 2,458 1,600 1,140	Engaged sessions 24,659 100% of total 17,481 2,916 2,338 1,400	De Engagement rate 98.24% Avg 0% 99.15% 99.32% 94.43% 94.66%
15	Oct Paid Search Q Search First user defa channel group 1 Paid Search 2 Unassigned 3 Direct 4 Organic Search 5 Organic Shopping	Nov Organic Shopping <u>1,482</u> 100% of total 15,720 2,458 1,600 1,140 226	Engaged sessions 24,659 100% of total 17,481 2,916 2,338 1,400 226	De Engagement rate 98.24% Avg 0% 99.15% 99.32% 94.43% 94.66% 100%

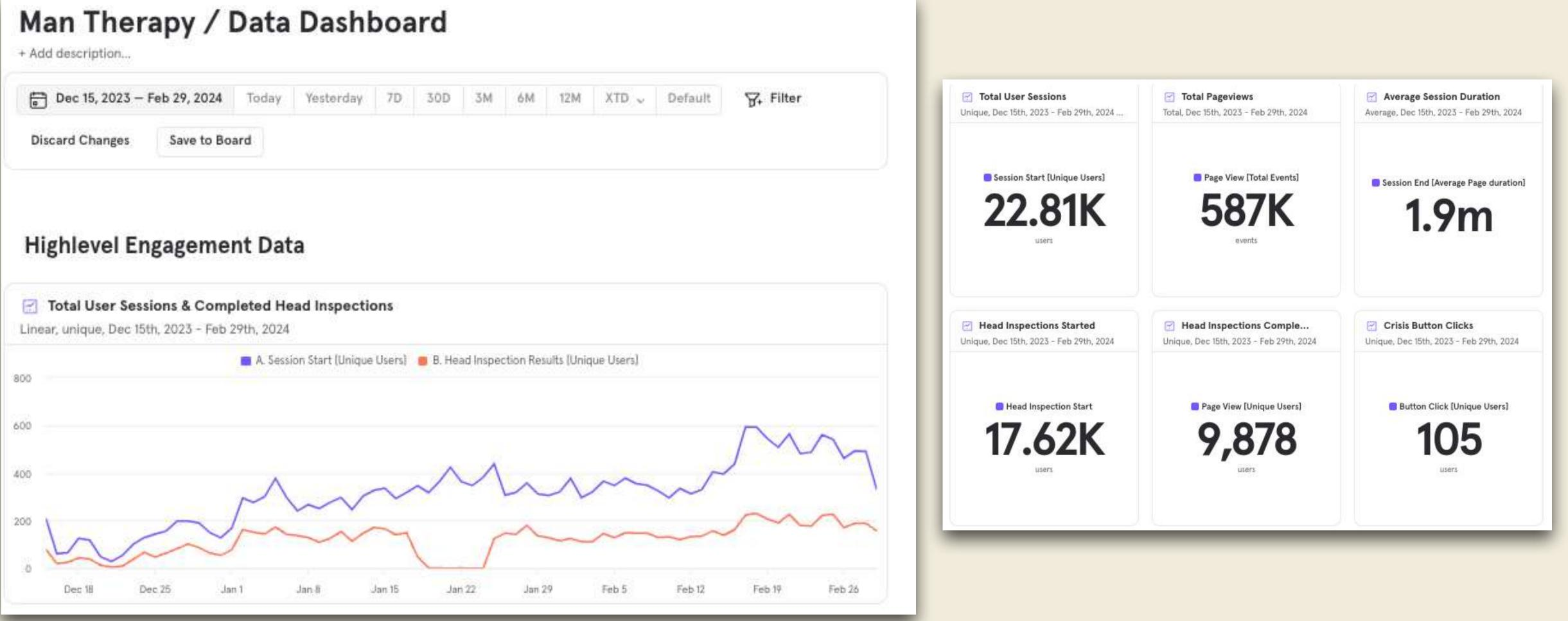




ManTherapy.org California Website Metrics

California Mixpanel analytics data: December 15, 2023 - February 29, 2024

Dec 15, 2023 - I	Feb 29, 2024	Today	Yesterday	7D	30D	3M	6M	12M	XTD 🗸	Default
Discard Changes	Save to Bo	ard								



Paid Search / Google Adwords Performance



California analytics data: January 1, 2023 - February 29, 2024

	Impressions	Clicks	Cost Per Click	Click thru Rate	Users	Head Inspections Completed
January 2023	27,707	2,807	\$1.66	10.13%	2,043	674
February 2023	26,123	2,708	\$1.66	10.37%	1,924	658
March 2023	26,527	2,665	\$1.35	10.05%	1,808	591
April 2023	30,265	2,793	\$1.43	9.23%	1,958	666
May 2023	27,065	2,535	\$1.54	9.37%	1,872	597
June 2023	23,527	2,700	\$1.32	11.48%	2,379	1,077
July 2023	0	0	\$0.00	0.00%	0	0
August 2023	14,672	2,247	\$1.08	15.31%	1,766	860
September 2023	22,056	3,046	\$0.78	13.81%	2,414	1,239
October 2023	47,729	9,424	\$1.39	19.74%	6,888	3,434
November 2023	41,989	7,568	\$1.83	18.02%	5,424	2,579
December 2023	36,934	6,564	\$2.14	17.77%	4,689	2,280
January 2024	49,184	9,655	\$1.53	19.63%	7,730	3,378*
February 2024	48,539	10,452	\$1.43	21.53%	8,283	4,599
TOTAL	422,317	65,164	\$1.54	15.43%	49,178	19,254

*Missing Head Inspection Data for January 19-24: 6 days prior to gap averaged 152 completed head inspections per day (estimate 915 Complete Head Inspections during this time period)





Thank you!

Thomas@gritdigitalhealth.com